# 116-52STJ

# CAPABILITY **STANDARD FEATURES** • 116' working height • AC power to basket Wireless remote control 52' horizontal reach Air-Water line to basket Outriggers control from wireless remote 440 lbs lift capacity • Proportional controls Lightweight aluminum detachable basket • Multiple position swing-out outriggers • Hour meter Hydraulic basket rotator • Manual emergency descent system Movement alarm Long travel outriggers Top mount lifting points TFORM PIATTAFORME AERE Silenced díesel 21 feet telescopic articulated jib Removable basket Extra long tracks

## MANY CONFIGURATIONS FOR YOUR NEEDS

- Hatz diesel + electric AC motor
- Lithium Ion battery + ultra fast charger
- Hatz diesel + Lithium Ion

#### **OPTIONS AND ACCESSORIES**

- Emergency descent electric pump 12V
- Automatic self leveling for outriggers
- Non-marking soft rubber tracks
- Special painting
- Working lamp on basketOutriggers "sinking" alarm
- Teflon pads kit (4) for stabilizers
- Strobe light (beacon)
- Casters on basket
- Winter start package
- Hostile Kit

# PRODUCTIVITY

- Top mount lifting points
- Variable outriggers pattern for adaptability
- High departure angle for climbing

#### SAFETY

- Basket anti over-load redundant sensors
- Active envelope stability management system with redundant sensors
- Easy to read operational pilot lamps
- Wind safe up to 28Mph (45Kph)
- Solid state simple electrical components
- Proportional hydraulic joystick controls for intuitive and precise boom movements
- Smooth and automatic basket leveling
- Harness anchor points

- High speed operational boom
- Standard boom raising enable while driving
- Extra long telescopic jib for hard to reach areas

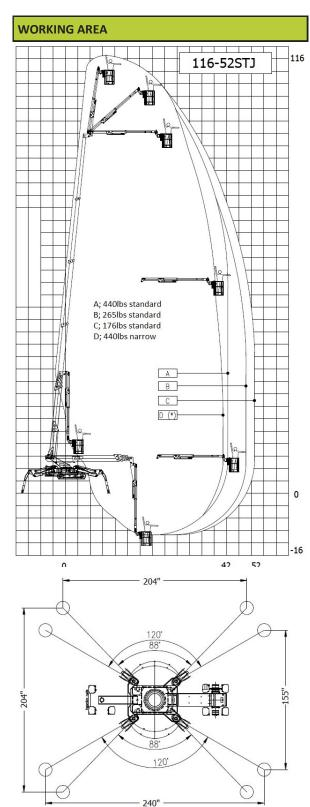
## RELIABILITY

- High tensile steel boom Domex SSAB
- Standard high quality components like Sauer Danfoss, Telemecanique, Finder
- External power track for easier inspection and replacement of components
- External adjustable telescopic boom wear pads; no shimming required
- Greasable fittings in all pivots points
- High quality powder coat paint

We reserve the right to make specifications changes or equipment changes without notice. Pictures despicted in this publication are for illustrative purposes only. Scale of drawing may be not accurate UP Equip, Easy-Lift and stated models are protected under Copyright. Legal drop 2014

# 116-52STJ

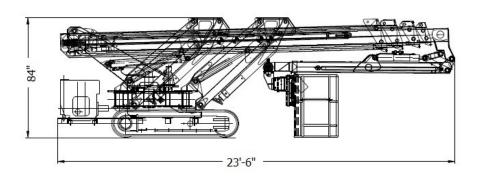
LARGE UNIT



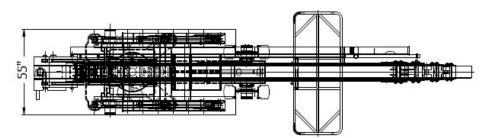
DIMENSIONS		
Working height		116'
Basket capacity at full height		440 lbs
Maximum horizontal side reach		
	with 175lbs	52'- 0"
	with 265lbs	50'- 0"
	with 440lbs	47'- 7"
• Length		23'- 6"
Minimum width		55″
• Basket dimensions (L x W x H)		79" x 28"
• Turret rotation		360 degrees
Max slope travel ability		17 Deg or 32%
• Outriggers footprint		
	Standard	17'-0'' x 17'-0''
	Narrow	12'-11" X 20'
• Total weight diesel		14 330 lbs



#### **SIDE VIEW**



#### **TOP VIEW**



We reserve the right to make specifications changes or equipment changes without notice. Pictures despicted in this publication are for illustrative purposes only. Scale of drawing may be not accurate UP Equip, Easy-Lift and stated models are protected under Copyright. Legal drop 2014